Advanced oxidation processes in industrial wastewater treatment (AOPI)



Ulla Lassi¹, Riitta Keiski², Kirsi Vähäkangas³

¹University of Oulu, Department of Chemistry, ²Department of Process and Environmental Engineering, P.O.Box 3000, FI-90014 University of Oulu, Finland ³University of Eastern Finland, Faculty of Health Sciences, School of Pharmacy/Toxicology, P.O.Box 1627, FI-70211, Kuopio, Finland

Introduction

 AOPI project aims at providing new information on the use of advanced oxidation processes in the treatment of industrial wastewaters (from food and pharmaceutical industry).

 \odot Sustainability assessment analysis will be used to evaluate the developed process during the whole research project and the study on the health effects of organic pollutants will also be in a

Catalytic wet air oxidation



In the wet air oxidation (WAO) process organic and oxidisable inorganic compounds of the liquid phase are oxidised to intermediates, CO_2 and water at elevated temperature and pressure using oxygen containing gas. In catalytic wet air oxidation (CWAO) due to the presence of catalysts, milder operation conditions can be used to achieve much higher oxidation rates.

central role.

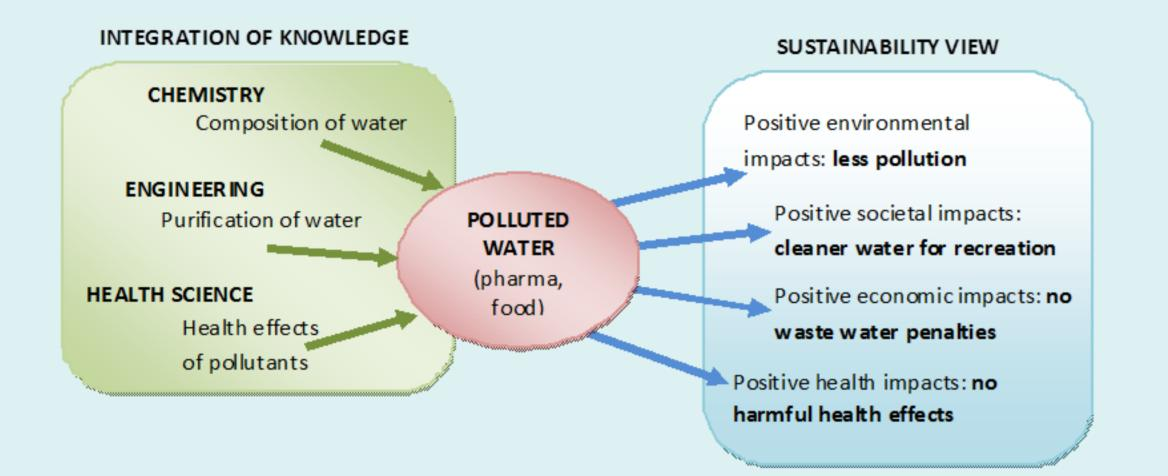


Figure 1. Integration of knowledge within AOPI project from the viewpoint of chemistry, engineering and health sciences.

Objectives of the research:

I) Determination of the compositions of wastewaters in pharmaceutical and food industry

2) Evaluation of health effects of selected industrial effluents and possible reaction by-products of the wastewater treatment process

3) Conducting a sustainability assessment analysis of the processes to be developed

4) Development of a hybrid method for the treatment of food and pharmaceutical industries' wastewaters by photocatalysis and catalytic wet air oxidation Figure 4. Reactor set-up for catalytic wet air oxidation.

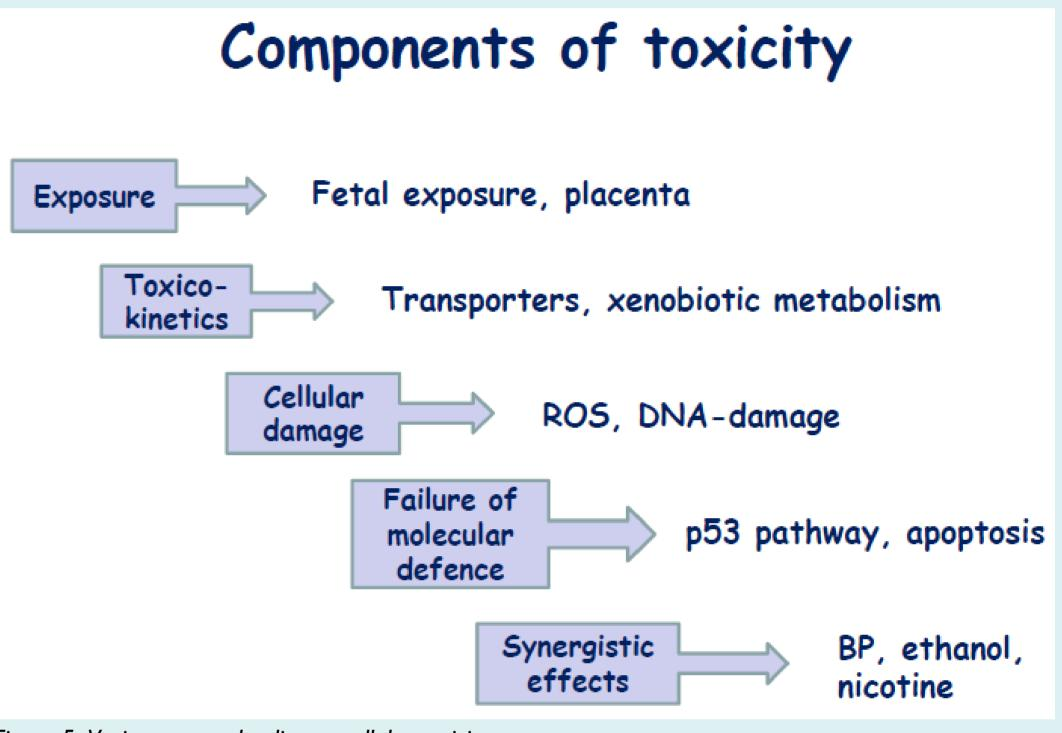


Figure 5. Various stages leading to cellular toxicity.

Toxicity requires internal exposure in the organism, transfer to

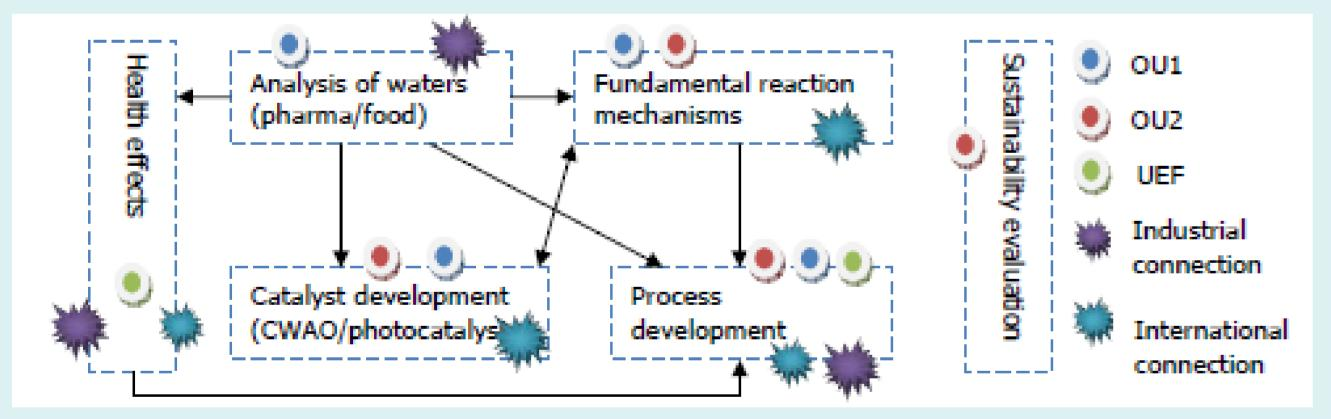


Figure 2. Project description; connections between themes, responsible groups and international connections.

Photocatalysis



Photocatalysis is capable of oxidizing and mineralizing a wide range of organic compounds into harmless inorganic substances such as CO_2 and H_2O . The photocatalytic reactor (Fig. 3) will be used for the degradation studies of organic molecules from wastewaters. An annular-type batch photoreactor (~I dm³) is made of Teflon and a UV lamp is placed in a quartz glass tube inside the reactor. The studied photocatalytic material can be used either as a suspension or immobilized on a solid carrier. target site and in some cases metabolism to the ultimate toxic metabolite(s) as well as failure of molecular defence systems. These are the prerequisites for persistent cellular damage. Synergistic effects between chemicals may occur.

Human placental perfusion

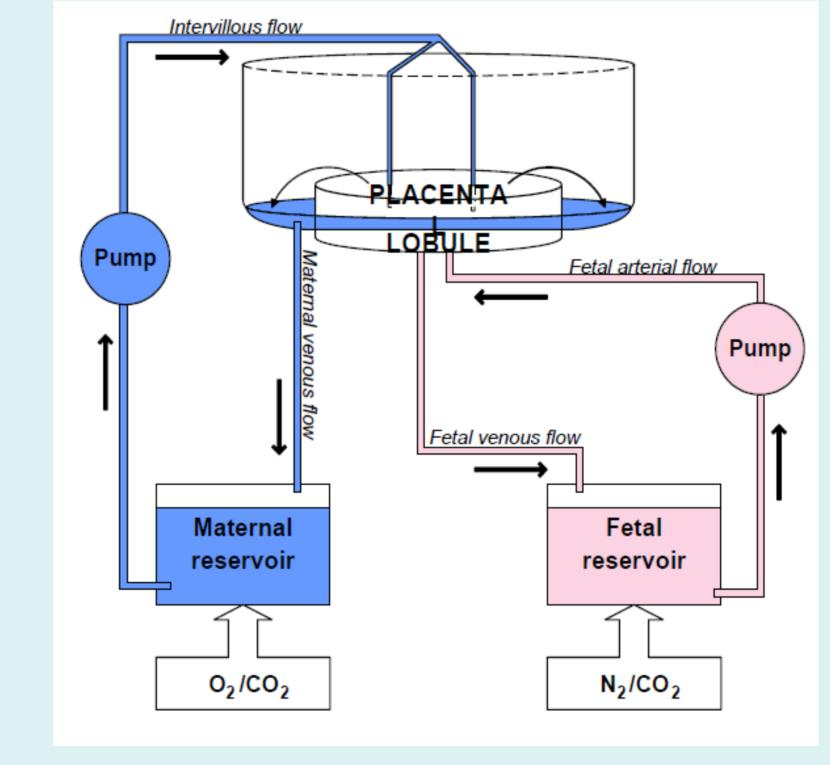


Figure 6. Placental perfusion equipment.

Human placental perfusion can be used to study: 1) Transfer of

Figure 3. Equipment for the liquid phase photocatalysis studies.

drugs and environmental chemicals through the placenta, 2) Possible metabolism in placenta, 3) Formation of possible DNA adducts and other markers of molecular toxicity, 4) Mechanisms involved in transplacental transfer (passive diffusion and role of transporters).

Acknowledgements

Authors acknowledge the Academy of Finland for funding within the research programme for Clean Water.

Contact: ¹ M.Sc. (Chem.) Anne Heponiemi, anne.heponiemi@oulu.fi, tel.: +358505715560 ² Dr. Satu Ojala, satu.ojala@oulu.fi, tel.: +358503506098 ³ Dr. Jarkko Loikkanen, jarkko.loikkanen@uef.fi, tel.: +35840 3553370



